


Step-by-step guide to applying for DTDi

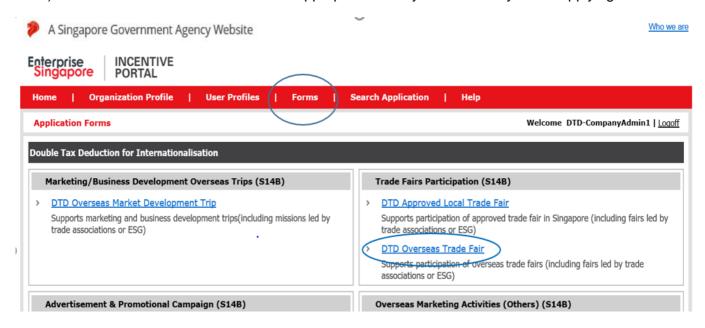
Step 1: Login

Login to the incentive portal link (https://incentives.enterprisesg.gov.sg) via CorpPass.



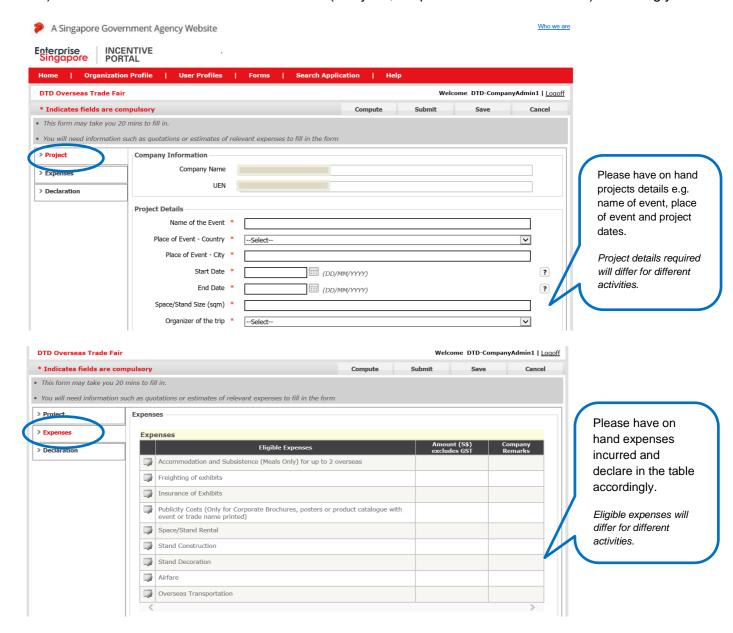
Step 2: Application

a) Click on "Forms" tab and select the appropriate activity under which you are applying.

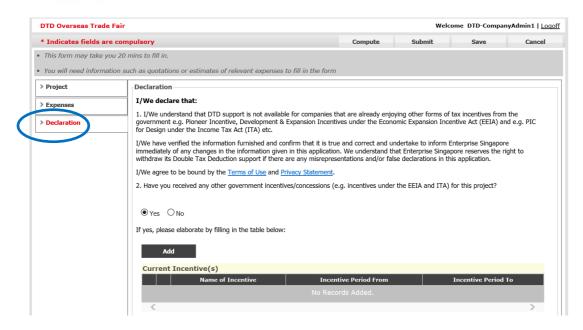




b) Fill in all the relevant fields in all the tabs ("Project", "Expenses" and "Declaration") accordingly.

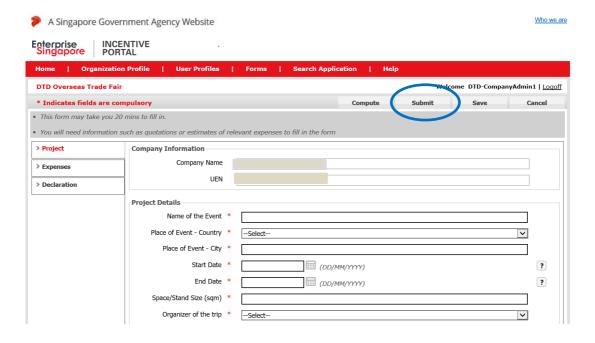






Step 3: Submission

Click on the "Submit" button once you have completed all the fields.



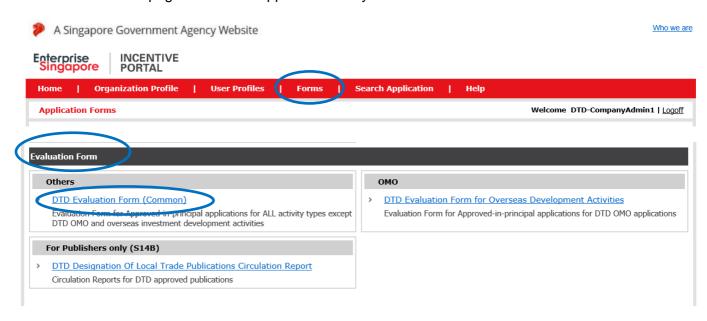


Step 4: Approval-in-Principle (AIP)

After your application is supported by Enterprise Singapore, you will receive an "Approval-in-Principle (AIP)" email notification from Enterprise Singapore in your inbox.

Step 5: Evaluation Form

a) Click on "Forms" tab. Select the type of evaluation form which you would like to submit at the bottom of the page. Select the application that you would like to submit the evaluation form for.





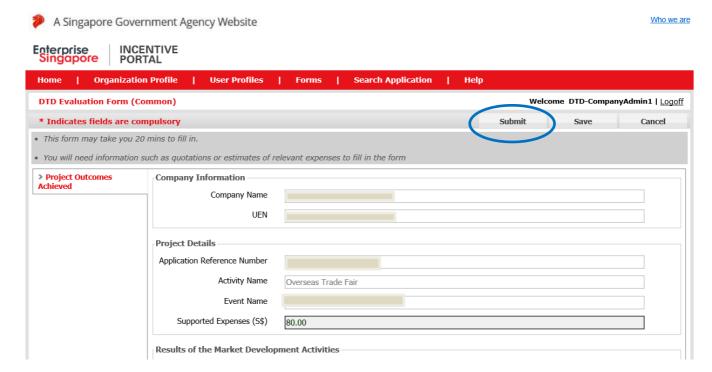
b) Fill in all the relevant fields accordingly.

A Singapore Government Agency Website				Who we are		
nterprise INC Singapore POF	ENTIVE RTAL					
ome Organizatio	on Profile User Profiles	Forms Search Applica	ation Help			
DTD Evaluation Form (Common)			We	Welcome DTD-CompanyAdmin1 Logoff		
* Indicates fields are compulsory			Submit	Save	Cancel	
This form may take you 2	20 mins to fill in. such as quotations or estimates of r	alought augusta to fill in the form				
Project Outcomes	Company Information	elevant expenses to fill in the form				
chieved	Company Name					
	UEN					
	Project Details					
	Application Reference Number					
	Activity Name	Overseas Trade Fair				
	Event Name					
	Supported Expenses (S\$)	80.00				
	Results of the Market Develo	oment Activities				
Outcomes Ac	hieved *				Please have on hand	
Confirmed Sale	es (S\$) *				results of your	
Under Negotiatio	on (S\$) *				market/investment activ	
Projected Sales for n Month	next 12 *				These includes outcomes	
				7	achieved, confirmed sales, under negotiation sales and projected sales for the next	



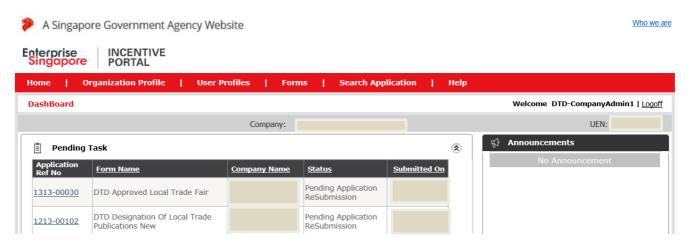
Step 6: Submission

Click on the "Submit" button once you have completed all the fields.



Step 7: Letter of Support

a) Click on the application under the "Submitted Application" section.







b) Click on "Official Documents/ Letters" to download the Letter of Support.



Who we are



